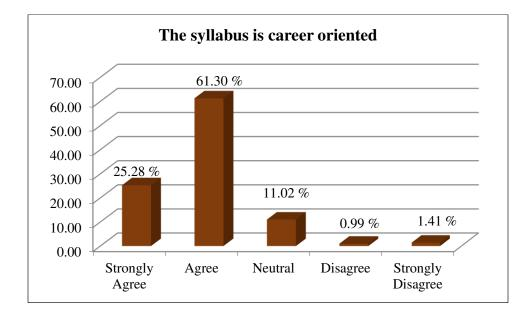


## Feedback: Student Feedback on Curriculum

Year: 2020-21

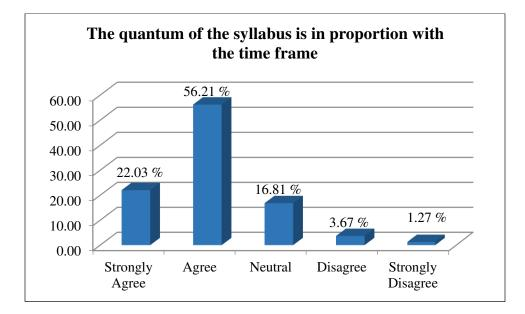
1. The syllabus is career oriented

Particulars	Frequency	Per cent
Strongly Agree	179	25.28
Agree	434	61.30
Neutral	78	11.02
Disagree	7	0.99
Strongly Disagree	10	1.41
Total	708	100.00



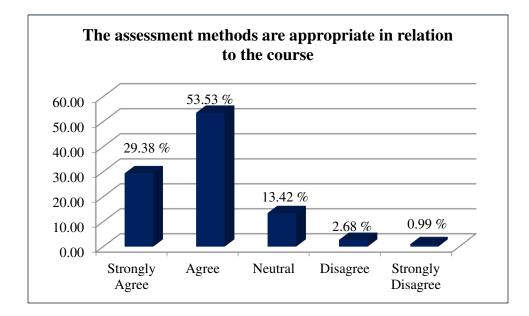
Particulars	Frequency	Per cent
Strongly Agree	156	22.03
Agree	398	56.21
Neutral	119	16.81
Disagree	26	3.67
Strongly Disagree	9	1.27
Total	708	100.00

2. The quantum of the syllabus is in proportion with the time frame



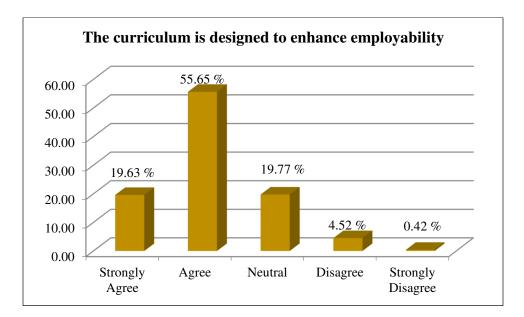
## 3. The assessment methods are appropriate in relation to the course

Particulars	Frequency	Per cent
Strongly Agree	208	29.38
Agree	379	53.53
Neutral	95	13.42
Disagree	19	2.68
Strongly Disagree	7	0.99
Total	708	100.00



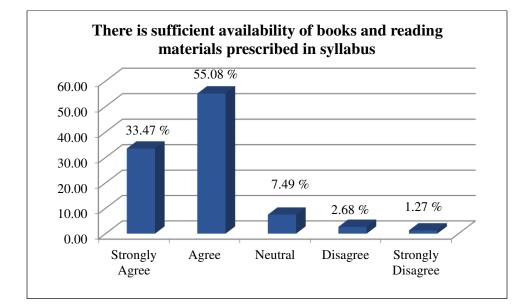
4. The curriculum is designed to enhance employability

Particulars	Frequency	Per cent
Strongly Agree	139	19.63
Agree	394	55.65
Neutral	140	19.77
Disagree	32	4.52
Strongly Disagree	3	0.42
Total	708	100.00



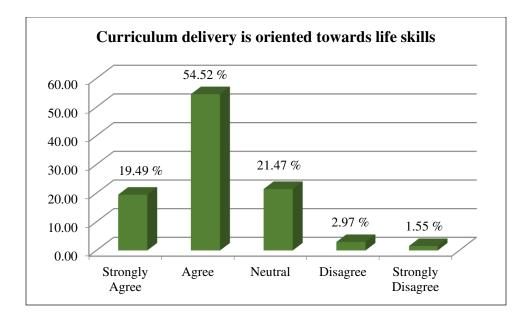
5. There is sufficient availability of books and reading materials prescribed in syllabus

Particulars	Frequency	Per cent
Strongly Agree	237	33.47
Agree	390	55.08
Neutral	53	7.49
Disagree	19	2.68
Strongly Disagree	9	1.27
Total	708	100.00



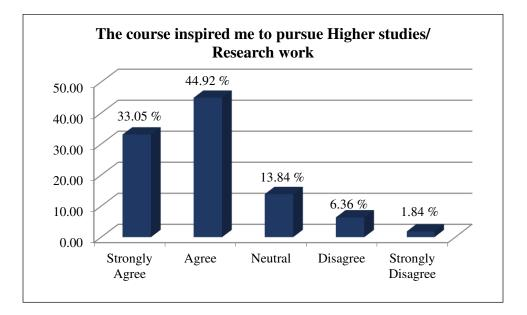
## 6. Curriculum delivery is oriented towards life skills

Particulars	Frequency	Per cent
Strongly Agree	138	19.49
Agree	386	54.52
Neutral	152	21.47
Disagree	21	2.97
Strongly Disagree	11	1.55
Total	708	100.00



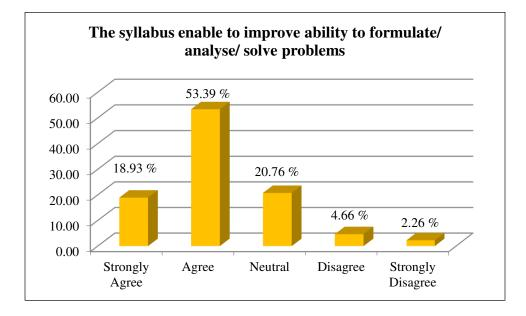
7. The course inspired me to pursue Higher studies / Research work

Particulars	Frequency	Per cent
Strongly Agree	234	33.05
Agree	318	44.92
Neutral	98	13.84
Disagree	45	6.36
Strongly Disagree	13	1.84
Total	708	100.00



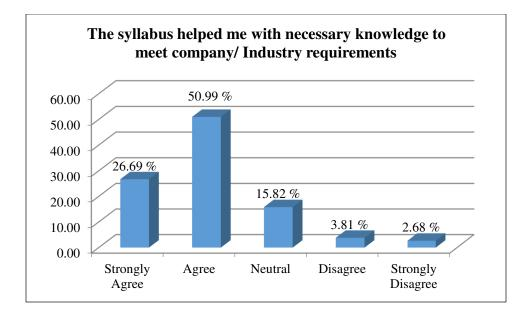
Particulars	Frequency	Per cent
Strongly Agree	134	18.93
Agree	378	53.39
Neutral	147	20.76
Disagree	33	4.66
Strongly Disagree	16	2.26
Total	708	100.00

8. The syllabus enable to improve ability to formulate/ analyse/ solve problems



9. The syllabus helped me with necessary knowledge to meet company/ Industry requirements

Particulars	Frequency	Per cent
Strongly Agree	189	26.69
Agree	361	50.99
Neutral	112	15.82
Disagree	27	3.81
Strongly Disagree	19	2.68
	708	100.00



10. Certificate / Add-on / life skill programmes supplement the curriculum

Particulars	Frequency	Per cent
Strongly Agree	197	27.82
Agree	372	52.54
Neutral	96	13.56
Disagree	28	3.95
Strongly Disagree	15	2.12
Total	708	100.00

